

Lakeview

2023-2024 Family Survey Fall 2023





Summary

Topic Description	Results	Compa	Comparison	
Academic preparation	99%	96%	Washington Elementary School District	
District Climate	95%	89%	Washington Elementary School District	
Parent engagement	99%	97%	Washington Elementary School District	
Safety and behavior	90%	85%	Washington Elementary School District	
School Fit Families' perceptions of how well a school matches their child's developmental needs.	99%	96%	Washington Elementary School District	
School operations	94%	91%	Washington Elementary School District	
Social Awareness How well students consider the perspectives of others and empathize with them.	99%	96%	Washington Elementary School District	
Student support	99%	94%	Washington Elementary School District	
Supportive Relationships How supported students feel through their relationships with friends, family, and adults at school.	100%	96%	Washington Elementary School District	

102 responses





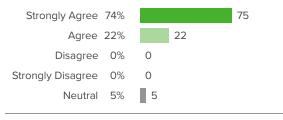
Academic preparation



96% Washington Elementary School District average: District

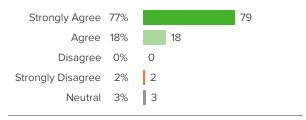
How did people respond?

Q.1: My child is being prepared to do well in the next grade level.



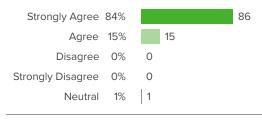
Favorable: 100%

Q.2: My child is receiving effective instruction.



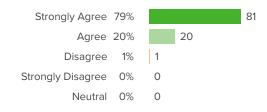
Favorable: 98%

Q.3: Teachers demonstrate that they believe my child can be successful.



Favorable: 100%

Q.4: Teachers give me specific information about how to help my child do well in school.







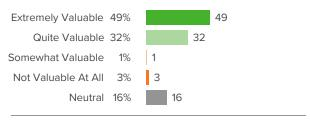
District Climate

Your average 102 responses

District average: 89% Washington Elementary School District

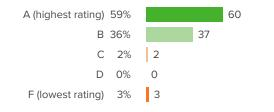
How did people respond?

Q.1: How valuable is the communication from the district office?



Favorable: 95%

Q.2: The various departments in the district office support our school campuses. What grade would you assign the district office?







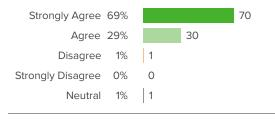
Parent engagement



97% Washington Elementary School District average: District

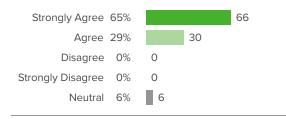
How did people respond?

Q.1: I am kept informed about my child's grades and academic progress.



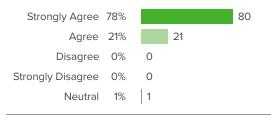
Favorable: 99%

Q.2: I am kept informed about activities like after school programs, parent workshops and other events.



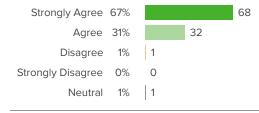
Favorable: 100%

Q.3: My child's teachers are available to discuss my child's learning needs with me.



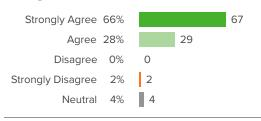
Favorable: 100%

Q.4: I know how to get involved in my child's education.



Favorable: 99%

Q.5: I feel that the feedback from students and community are valued and considered in decision making.







Safety and behavior

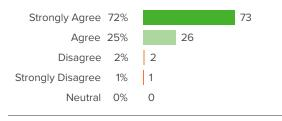
Your average

102 responses

85% Washington Elementary School District average: District

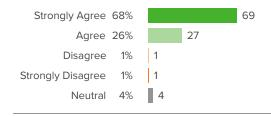
How did people respond?

Q.1: My child feels comfortable on campus.



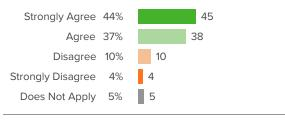
Favorable: 97%

Q.2: Teachers and students treat each other with kindness at this school.



Favorable: 98%

Q.3: My child was not insulted, teased or harassed at this school.



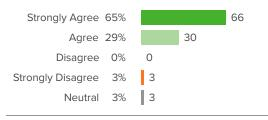
Favorable: 86%

Q.4: If my child was insulted or harassed at this school it was related to:



Favorable: 73%

Q.5: I am kept informed about my child's behavior.







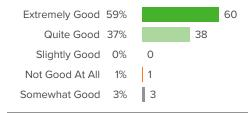
School Fit

Your average 99% 102 responses

96% Washington Elementary School District average: District

How did people respond?

Q.1: Given your child's cultural background, how good a fit is his/her school?







School operations

Your average

102 responses

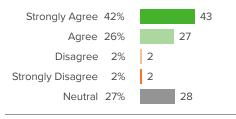
District average:

91%

Washington Elementary School District

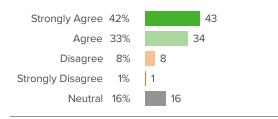
How did people respond?

Q.1: Healthy food is served for breakfast and lunch.



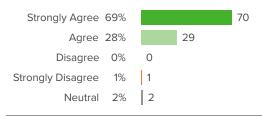
Favorable: 95%

Q.2: My child gets enough to eat at school.



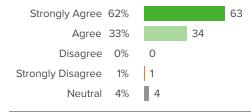
Favorable: 90%

Q.3: My child's school is clean and provides a safe and healthy environment.



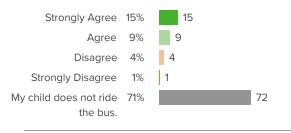
Favorable: 99%

Q.4: My child's school grounds, classrooms and outer building are well-maintained.



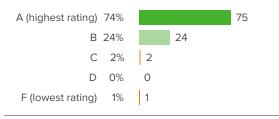
Favorable: 99%

Q.5: My child's school bus is on time most days.



Favorable: 83%

Q.6: How would you grade the overall quality of the school?







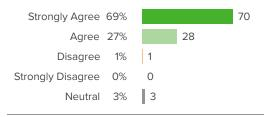
Social Awareness

Your average 99% 102 responses

96% Washington Elementary School District average: District

How did people respond?

Q.1: Adults in this school are good examples of how we should treat each other (like respect, responsibility, and fairness).







Student support

Your average

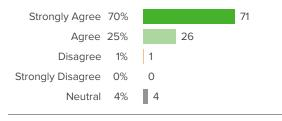
District average:

Washington Elementary School District

102 responses

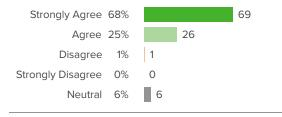
How did people respond?

Q.1: My child knows there is an adult at school whom they can go to for help with an academic problem.



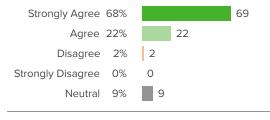
Favorable: 99%

Q.2: My child knows there is an adult at school whom they can go to for help with a personal problem.



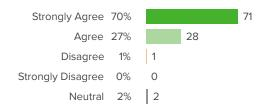
Favorable: 99%

Q.3: My child is excited about going to school.



Favorable: 98%

Q.4: The school staff makes decisions that are in the best interest of the students.







Supportive Relationships

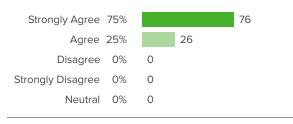
Your average

102 responses

96% Washington Elementary School District average: District

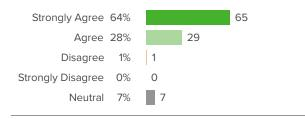
How did people respond?

Q.1: The school staff are available to talk to me.



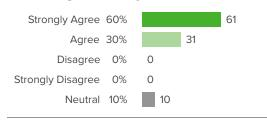
Favorable: 100%

Q.2: The principal or assistant principal is courteous and listens to my concerns.



Favorable: 99%

Q.3: The principal or assistant principal responds to my concerns in a professional manner, whether or not he or she agrees with my views.

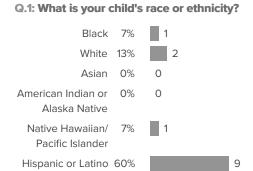


Favorable: 100%



Background Questions





Two or More 7% 1 Races/Ethnicities

Choose Not to Answer 7%